

Table of Contents

Definitions located at end

Admissions

First-Time, First-Year Students

Tuition, Fees & Financial Aid

Enrollment

Academic Experiences

Retention & Graduation Rates

Majors of Graduates

Minors of Graduates

Finance & Human Resources

Faculty

Applications, Accepted, Accept & Yield Rates

Total, by Sex, Domestic Students of Color, SAT/ACT Scores, High School Type, Ethnicity, Geographic Location of Home

Tuition, Fees, Costs, Financial Need, Met Need, Avg Aid

Official Enrollment, Sex, Ethnicity, Enrollment Location,
Geographic Location of Home

Classroom, Study Abroad, Internships & Research

Retention; Grad Rates: Cohort, Athlete, Scholarship Athlete

Total Grads, Counts by Majors, Second Major Count

Total Minors, Counts by Minors

College Expenses, Endowment, Employee Counts

Full-Time by Sex, Faculty of Color, Rank, Tenure Status

Admissions



Fall 2022

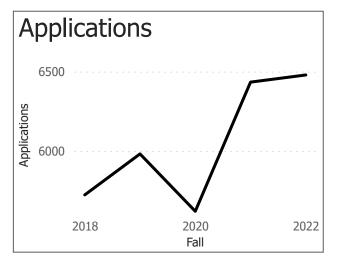
Applied 6479

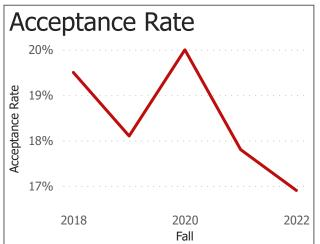
Accepted 1098

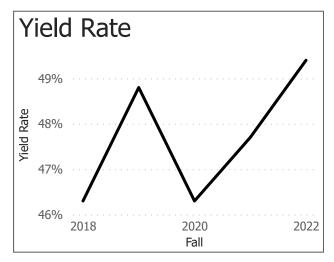
Accept Rate 16.9%

Yield Rate 49.4%

5-Year Trends







Fall	Applications	Acceptance Rate	Yield Rate
2018	5724	19.5%	46.3%
2019	5982	18.1%	48.8%
2020	5621	20.0%	46.3%
2021	6434	17.8%	47.7%
2022	6479	16.9%	49.4%

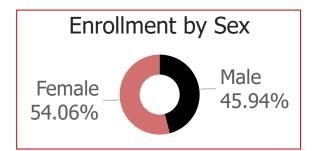
First-Time, First-Year Students



Class of **2026**

First-Time, First-Year Students

542



Domestic
Students of
Color
33%


Enrollment by Geographic Location

States/Territories: 46
Foreign Countries: 31

SAT Total

Average 1422

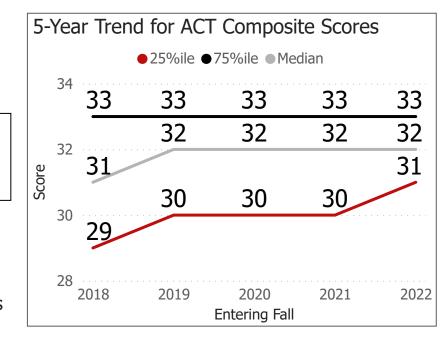
181
Number of Students
Submitting



ACT Composite

Average 32

162
Number of Students
Submitting



First-Time, First-Year Students



Class of **2026**

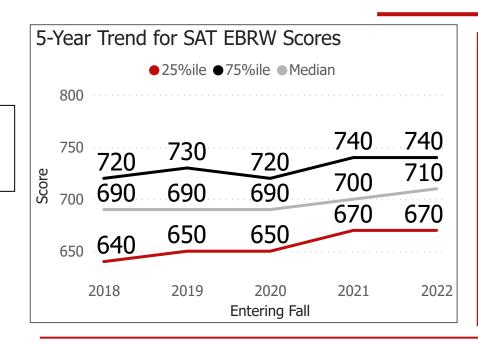


Average

705

181

Students
Submitting



SAT Math

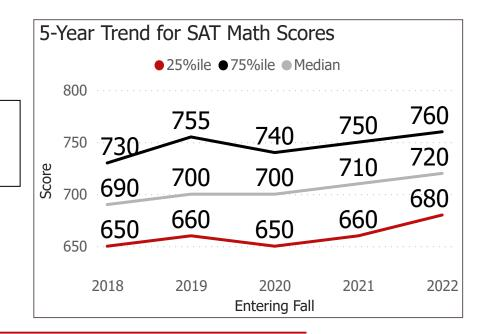
Average

717

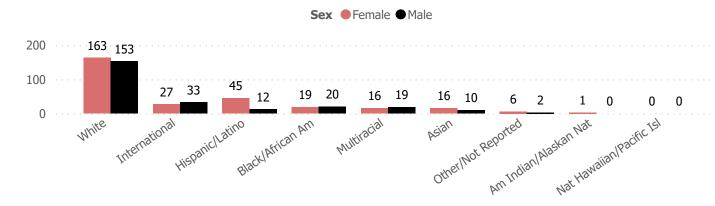
181

Students

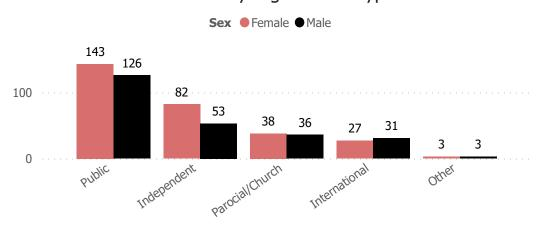
Submitting



Students by Ethnicity (IPEDS definition)



Students by High School Type

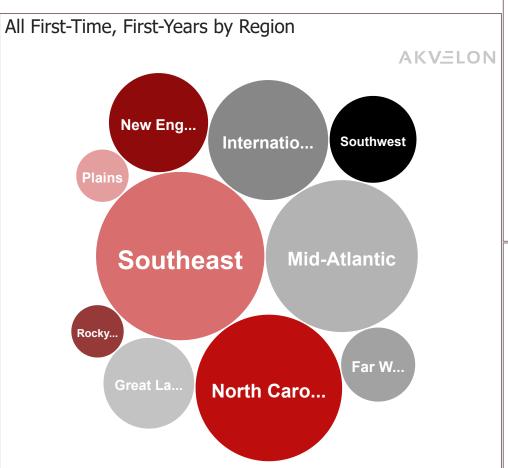


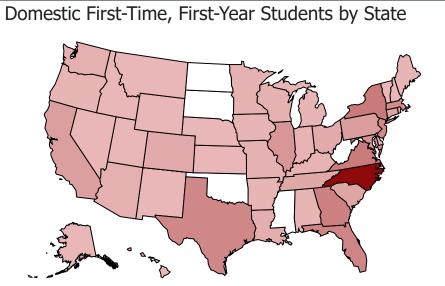
First-Time, First-Year Students



Class of **2026**

Region	Count
Southeast	124
Mid-Atlantic	101
North Carolina	94
International	63
New England	43
Great Lakes	36
Southwest	33
Far West	24
Plains	12
Rocky Mountains	12
Total	542







Tuition, Fees & Financial Aid



Tuition & Fees

2022-2023 Academic Year

Tuition & Fees \$56,550

Room \$7,950

Board \$7,800

Total Tuition, Fees, Room & Board

\$72,300

Financial Aid Total Cost *

\$75,400

Financial Aid

2022-2023 Academic Year

Percent of Students with Financial Need ** 51.7%

Percent of Students with Need Fully Met 100%

Percent of First-Year Students with a Pell Grant ** 16.6%

<u>Average Financial Package</u> **

First-Year Students \$57,439

All Students \$56,910

** Estimates: Year-end/final percents & averages may differ and will not be available untill February of following year.

^{*} Financial Aid Packages are based on a Total Cost, which may include Health Insurance, Books, Travel, etc.

Enrollment



Official Enrollment

1927

On Campus: 1908

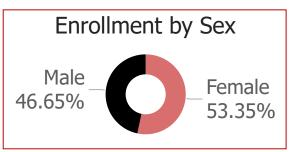
Davidson Program

Off Campus: 19

Total On-Leave **198**

Study Abroad Non-Davidson 163

Medical/Personal 35

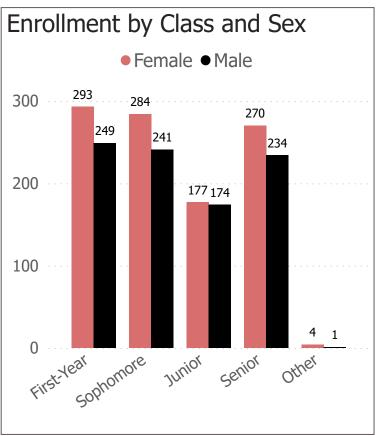


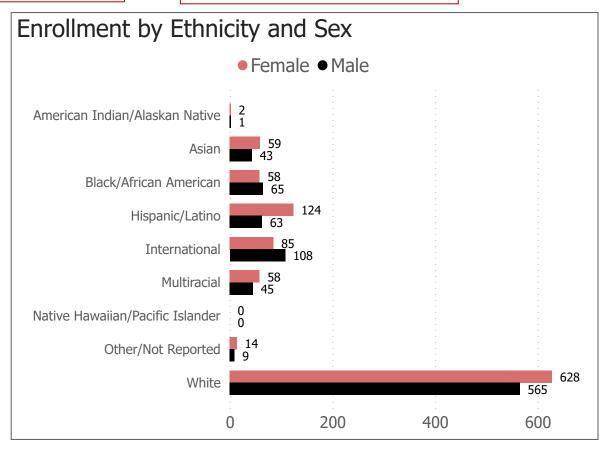
Domestic Students of Color 30%

Enrollment by Geographic Location

States/Territories: 50

Foreign Countries: 49

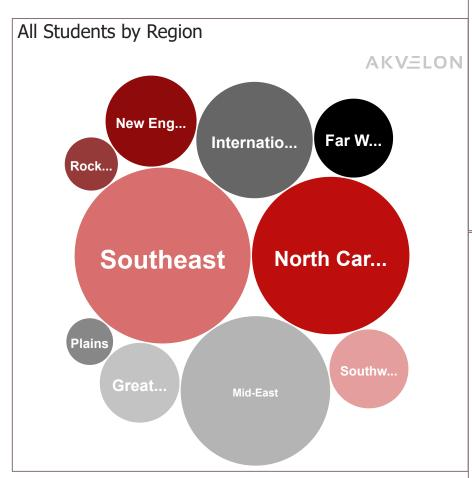


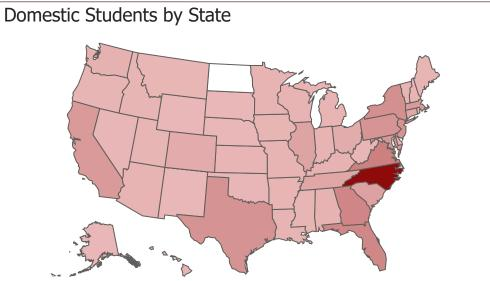


Enrollment



Region	Count
Southeast	482
North Carolina	386
Mid-East	348
International	211
New England	129
GreatLakes	99
Far West	97
Southwest	97
Rocky Mountains	44
Plains	34
Total	1927







Classroom Experience

Fall 2022

Student/Faculty Ratio

9:1

Average Class Size

17

Average Lab Size

14

Academic Experiences



10%

Study Abroad Experience

Graduates in Class of 2022

Studied Abroad for Credit

Graduates with Experience Abroad 29%

includes above Credit Experience, and Service, Internship or non-credit Research Experience abroad

Other Experiences: Internships & Research

Graduates in Class of 2022

At least 1 Internship or Supervised Research Experience

72%

2 or more Internship or Supervised Research Experiences

51%

Retention & Graduation Rates



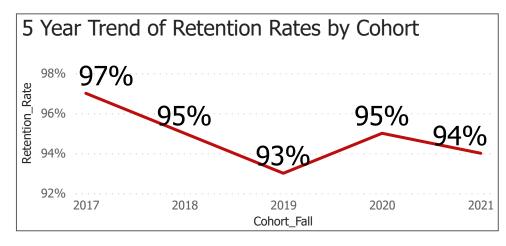
Retention Rate

First-Year Students Entering Fall 2021

Retention Rate **94%**

* Adjusted Entering Cohort: 547

Cohort Number Return Next Fall: 513



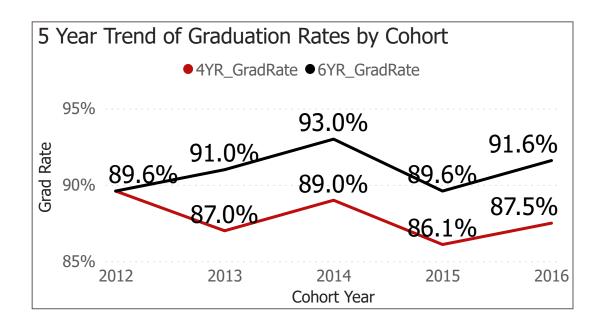
* adjusted for "students who did not return because they are deceased or totally and permanently disabled." (IPEDS)

Graduation Rates

First-Year Students Entering Fall 2016



* Adjusted Entering Cohort: 514



Total Graduates: **466**

Majors of Graduates

July 1, 2021 - June 30, 2022 **Majors**

Humanities

Theatre



Second Majors: 98

Social Sciences

Natural Sciences

Bioinformatics	1
Biology	60
Chemistry	11
Computer Science	34
Environmental Studies	16
Genomics	1
Mathematics	20
Neuroscience	4
Physics	13

Humanics		2001a1 201611662	
Art Chinese Language & Literature Classics English French & Francophone Studies German Studies Global Literary Theory Hispanic Studies Interdisciplinary Studies Latin American Studies	11 1 3 27 4 4 0 15 21 3	African Studies Anthropology Arabic Language & Literature Communication Digital & Screen Media East Asian Studies Econometrics & Economics Gender & Sexuality Studies History Political Science	12 12 12 7! 13 24 62
Music	5	Political Science Psychology	6 ²
Philosophy Religious Studies	13 3	Sociology	12

Total Graduates: **466**

Minors of Graduates

July 1, 2021 - June 30, 2022

Minors



Minors: **196**

A sable we said a suit	4	Hispanic Studies	16	I lieke m	1.0
Anthropology	4	Health & Human Values	7	History	10
Applied Mathematics	5	Greek	0	International Studies	(
Applied Physics	4	Global Literacy Theory	0	Latin	1
Arab Studies	2	German Studies	2	Latin American Studies	3
Art	8	Genomics	1	Mathematics	7
Astrophysics	0	Gender & Sexuality Studies	6	Middle East Studies	1
Chemistry	0	French & Francophone Studies	0	Music	1
Chinese Studies	1	Film & Media Studies	0	Neuroscience	5
Classical Studies	2	Experimental Physics	0	Philosophy	7
Communication Studies	6	Environmental Studies	6	Public Health	17
Computer Science	4	English	4	Religious Studies	5
Dance	1	Educational Studies	11	Russian Studies	1
Data Science	24	Economics	8	South Asian Studies	1
Digital Studies	14	East Asian Studies	1	Theatre	C

Finance & Human Resources



<u>Finance</u>

Fiscal Year 2020-2021

Expense Budget

\$144,832,738

Endowment

End of Fiscal Year 2020-2021

End of Fiscal Year: \$1,341,384,049

per Student: \$661,106

Human Resources

Total Employees (Faculty & Staff)

November 1, 2022

1023

includes

93 Temporary Employees

4 Sabbatical Replacement Faculty

926 Regular Employees

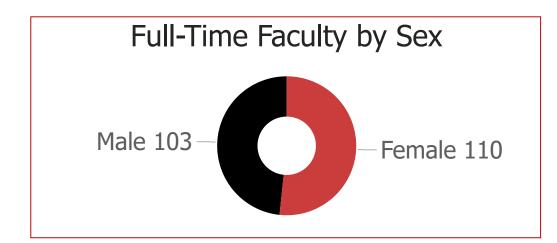
Regular Employees			
Employee	Faculty	Staff	Total ▼
Full-Time	213	625	838
Part-Time	6	82	88
Total	219	707	926

Faculty



Full-Time Faculty

213



Part-Time Faculty

Full-Time Faculty of Color

Total: 60

On Tenure Track: 16

Tenured: 29

Rank ▼	Tenured	Tenure Track	Not Tenure Track	Total
Professor	81	0	1	82
Associate Professor	44	0	2	46
Assistant Professor	0	41	35	76
Lecturer/Instructor	0	0	6	6
No Rank	0	0	3	3
Total	125	41	47	213

Definitions

Term	Definition
Accept Rate	Percent of the number Applied, who were Accepted.
Accepted	Applicant who is offered admission to a degree-granting program at your institution. (CDS)
	ACT, previously known as the American College Testing program, measures educational development and
ACT	readiness to pursue college-level coursework in English, mathematics, natural science, and social studies.
IACT	Student performance does not reflect innate ability and is influenced by a student's educational
	preparedness. (IPEDS)
Adjusted Entering Cohort	The result of removing any allowable exclusions from a cohort. Adjustments are made for students who did
Adjusted Entering Conort	not return because they are deceased or totally and permanently disabled. (IPEDS)
	An individual who has fulfilled the institution's requirements to be considered for admission (including
Applied	payment or waiving of the application fee, if any) and who has been notified of one of the following actions:
Applied	admission, nonadmission, placement on waiting list, or application withdrawn by applicant or institution.
	(IPEDS)
	The average of all class sections. A class section is an organized course offered for credit, identified by
	discipline and number, meeting at a stated time or times in a classroom or similar setting, and not a
Average Class Size	subsection such as a laboratory or discussion session. Excludes noncredit classes and individual instruction
Average class size	such as thesis research, music instruction, or one-to-one readings, as well as independent study, internships,
	and one-on-one classes. Each class section is counted only once (not duplicated due to catalog cross-listings).
	(CDS)
Average Financial Package	The average financial aid package of those who were awarded any financial aid. (CDS)
	The average of all class subsections. A class subsection includes any subsection of a course, such as
Average Lab Size	laboratory, recitation, and discussion subsections that are supplementary in nature and scheduled to meet
TWEITING LAW SIZE	separately from the lecture portion of the course. Each is counted only once (not duplicated due to catalog
	cross-listings). (CDS)
Board	Assumes 19 meals per week/maximum meal plan. (CDS)
CDS	Common Data Set - Completed by higher education institutions to efficiently share commonly reported data
	items with outside entities.
Davidson Program Off-Campus	A study abroad program created and delivered by Davidson faculty. Students enroll as Davidson student,
	whether pursuing degree at Davidson or another institution.
Domestic Students	Non-international students.
Domestic Students of Color	Non-international students, who have an identified race/ethnicity other than White.

Term	Definition
EBRW	Evidence-Based Reading and Writing (EBRW) of the SAT asks students to interpret, synthesize and use
EBRVV	evidence found in wide range of sources. (College Board)
	The endowment is a diversified portfolio of investments, resulting from historic gifts, new gifts and capital
Endowment	appreciation over time. A percentage of the endowment value is withdrawn annually to support
	scholar-ships, endowed faculty, operations and other initiatives. (wwww.davidson.edu)
Enrollment	Recognition of attendance in an instructional activity (course or program) that can be applied by a recipient
Linoiment	toward the requirements for a postsecondary degree. (IPEDS)
Entering Cohort	Students coming into the institution for the first time in the fall term. (IPEDS)
	Categories, developed in 1997 by the Office of Management and Budget (OMB), used to describe groups to
Ethnicity	which individuals belong or identify with. The categories do not denote scientific definitions of
Letimercy	anthropological origins. The designations are used to categorize U.S. citizens, resident aliens, and other
	eligible non-citizens. (IPEDS)
Evnanca Acadomic Cupport	Expenses of activities and services that support the institution's primary missions of instruction, research,
Expense - Academic Support	and public service. (IPEDS)
	Expenses for essentially self-supporting operations of the institution that exist to furnish a service to
Expense - Auxilliary Enterprises	students, faculty, or staff, and that charge a fee that is directly related to, although not necessarily equal to,
	the cost of the service. (IPEDS)
Expense - Institutional Support	Expenses for the day-to-day operational support of the institution. (IPEDS)
	Expenses of departments, and other instructional divisions and for departmental research and public service
Expense - Instruction	that are not separately budgeted. Also includes expenses for both credit and non-credit activities. Excludes
·	expenses for academic administration where the primary function is administration. (IPEDS)
Europea Bublic Comica	Expenses for activities established primarily to provide noninstructional services beneficial to individuals and
Expense - Public Service	groups external to the institution. (IPEDS)
Expense - Research	Expenses for activities specifically organized to produce research outcomes and commissioned by an agency
	either external to the institution or separately budgeted by an organizational unit within the institution.
	(IPEDS)
	Expenses for admissions, registrar activities, and activities whose primary purpose is to contribute to
Expense - Student Services	students emotional and physical well-being and to their intellectual, cultural, and social development outside
	the context of the formal instructional program. (IPEDS)

Term	Definition
Expense/Expenditures	The costs of goods and services used to produce the educational services provided. Expenses result in a reduction of net assets. Expense categories include information technology expenses, and costs for operation and maintenance of plant, interest and depreciation. (IPEDS)
Experience Abroad	Student participated in an activity outside of the US during their time at Davidson. Activities include study abroad for credit, as well as service, internship or non-credit research experience abroad.
Fall	Semester students are counted for IPEDS - October 15 (or closest date if on a weekend)
Financial Aid Total Cost	Financial Aid Packages are based on a Total Cost, which may include Health Insurance, Books, Travel, etc.
Financial Need	Those qualifying for federal aid. (CDS)
First-Time	A student who has no prior postsecondary experience (except as noted below) attending any institution for the first time at the undergraduate level. This includes students who entered with advanced standing (college credits or postsecondary formal award earned before graduation from high school). (IPEDS)
First-Year	Students in the first year of attendance at a college or university.
Fiscal Year	The one year period used for financial reporting and budgeting. (July 1 through June 30)
Full-Time Faculty	Faculty employed on a full-time basis for instruction (including those with released time for research) (CDS)
Full-Time Faculty of Color	Faculty who designate themselves as Black, non-Hispanic; American Indian or Alaska Native; Asian, Native Hawaiian or other Pacific Islander, or Hispanic. (CDS)
Geographic Location	Location of student's home address: state, region and/or country.
Graduation Rate	The number of students entering as full-time, first-time, degree/certificate-seeking undergraduate students in a particular year (cohort), completing their degree within a set period of time. (IPEDS)
Internship	Any short-term, supervised work experience usually related to a student's major field, for which the student earns academic credit. The work can be full- or part-time, on- or off-campus, paid or unpaid. (CDS)
IPEDS	Integrated Post-secondary Education Data System - large-scale survey that collects institution-level data from postsecondary institutions in the US. As required by the Higher Education Act (HEA) of 1965, as amended (20 USC 1094(a)(17)), submission of data to IPEDS is mandatory to participate in or apply for participation in any federal financial assistance program authorized by Title IV of HEA.

Term	Definition
Major	The academic discipline to which a student formally commits and successfully completes all courses
Wajoi	required. A student is required to complete a major to graduate.
Minor	Students may choose to complete a secondary concentration of courses. Requires fewer courses than a
Willion	Major.
Need Fully Met	The percentage students who were awarded any need-based aid for whom their need was fully met. (CDS)
Official Enrollment	The Enrollment calculated using the IPEDS definition; reported to IPEDS and all other external agencies.
Part-Time Faculty	Adjuncts and other instructors being paid solely for part-time classroom instruction. Also includes full-time faculty teaching less than two semesters. (CDS)
Rank	The academic title assigned to a faculty member or the title to which the faculty member has been promoted. Starting at Instructor, then Assistant Professor, Associate Professor and culminating at Professor. The title of Instructor is given to faculty members who do not yet hold terminal degrees.
Region	Location of student's home address by region: International (All non-US), North Carolina (NC); Far West (AK, CA, HI, NV, OR, WA); Great Lakes (IL, IN, MI, OH, WI); Mid-Atlantic (DC, DE, MD, NJ, NY, PA); New England (CT, MA, ME, NH, RI, VT); Plains (KS, IA, MN, MO, ND, NE, SD); Rocky Mountains (CO, ID, MT, UT, WY); Southeast (AL, AR, FL, GA, KY, LA, MS, SC, TN, VA, WV); Southwest (AZ, NM, OK, TX)
Retention	First-time bachelors (or equivalent) degree-seeking undergraduates from the previous fall who are again enrolled in the current fall. (IPEDS)
Retention Rate	A measure of the rate at which students persist in their educational program at an institution, expressed as a percentage. (IPEDS)
Room	Assumes double occupancy in institutional housing. (CDS)
Sabbatical Replacement Faculty	Faculty hired short-term specifically to teach courses because a Davidson faculty member is on sabatical.
	Previously known as the Scholastic Aptitude Test, this is an examination administered by the Educational
SAT	Testing Service (ETS) and used to predict the facility with which an individual will progress in learning college-level academic subjects. (IPEDS)
Second Majors	The number of graduates who completed 2 majors.
Student/Faculty Ratio	The ratio of full-time equivalent students to full-time equivalent instructional faculty (full time plus 1/3 part time). (CDS)

Term	Definition
Studied Abroad for Credit	Student received credit toward graduation for work completed in a program not conducted on the Davidson College campus. Includes Davidson off-campus programs or through another institution.
Study Abroad Non-Davidson	Study abroad program delivered by another institution. Davidson students enrolled in these programs are not included in the official enrollment while enrolled in the other institution's program.
Supervised Research	Faculty-supervised projects conducted by students to explore areas of interest in depth, gain independence working in a scholarly or artistic area, and work closely with a faculty member.
Temporary Employees	Employees hired only for limited periods of time, whether for seasonal/busy periods or cover absent employees.
Tenure Status	A faculty member may be hired as Tenure-Track or Non-Tenure-Track. Faculty members on Tenure-Track must achieve Tenured within 7 years. (Status Options: Not Tenure-Track, Tenure-Track, Tenured)
Total Employees	All employees on the institution's payroll as of November 1 of the reporting year. (IPEDS)
Total Graduates	The number of graduates from Davidson in the 12-month period from July 1 to June 30.
Tuition & Fees	Amount of money charged to students for instructional services. Tuition is charged per term. (CDS)
Yield Rate	Percent of the number Accepted, who were enrolled on date of official count in Fall.